

HELD UNDER THE PATRONAGE OF HIS EXCELLENCY ABDEL FATTAH EL SISI PRESIDENT OF THE ARAB REPUBLIC OF EGYPT



19 - 21 FEBRUARY 2024 | EGYPT INTERNATIONAL EXHIBITION CENTER

# MOBILE APP

MOBILE APP SPONSOR



SCAN TO DOWNLOAD THE APP











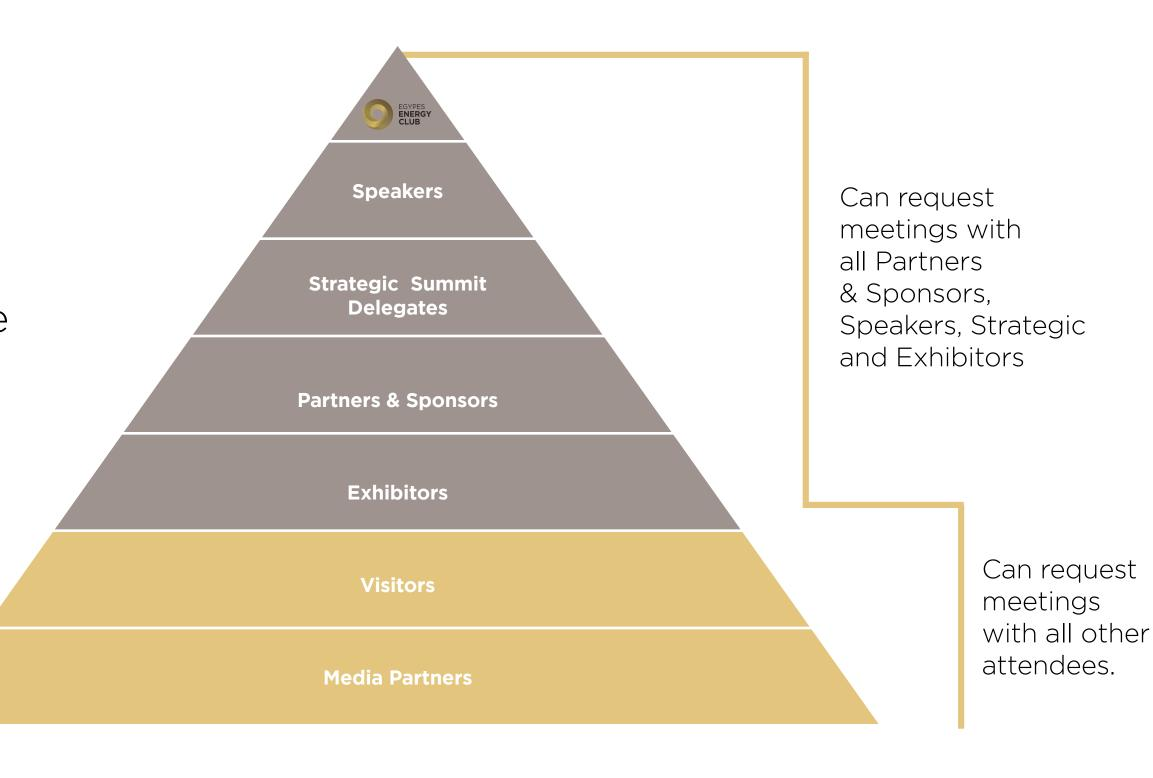
### NETWORKING

The dedicated high-profile networking programme enables Partners, Sponsors, Exhibitors, Speakers, Delegates, Attendees and Media Partners to search, connect and meet with new and existing business contacts on-site at The EGYPES Energy Show.

As part of creating your profile, a series of questions will be asked to understand your business interests, and AI will make recommendations to you.

- The system is user-friendly, allowing a focused and targeted approach to meeting high-profile prospective partners.
- You will be sent email and push notifications to ensure your meeting takes place on time.
- You can share documents, add notes, ratings, tags and export leads.

### **Permission Structure**



# CONTENTS

- Logging in
- Editing your personal profile
- Navigating the platform
- Networking
- How to make a connection request
- **Contact us**



# ACCESS TO THE MOBILE APPLICATION

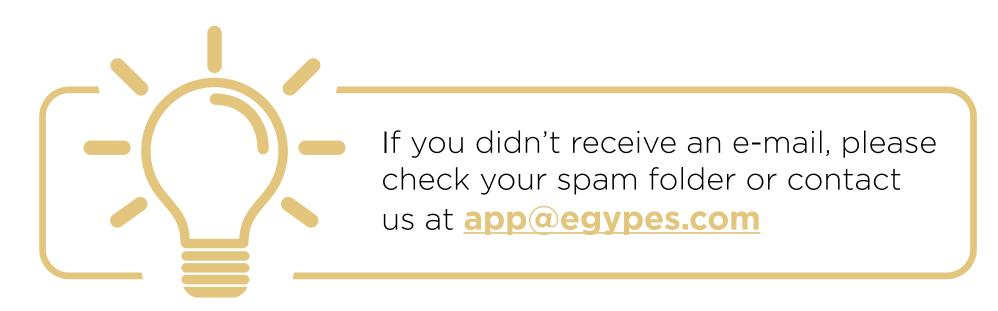
- To access the application, you must register as an visitor, media or delegate via the website. For delegates, you'll only gain access once full payment is made. For Media, you'll only gain access once your media registration is approved.
- Once registered, please log back into the app after 30 minutes and enter the same email address used when registering

# LOG IN / EMAIL

Your account is automatically precreated when your registration is complete. You will receive an e-mail with a button redirecting you to a log in page.


The new window will then suggest that you create a password for your personal profile/ account.





# LOG IN DIRECTLY TO THE PLATFORM WITH YOUR ACCOUNT

Enter the email you used to register for the event. If your address is not recognised, please contact us at <a href="mailto:app@egypes.com">app@egypes.com</a>







# HOW TO EDIT YOUR

#### .il 🗦 🕼 19:03 Event home EGYPES (Egypt Energy Show) 2024 TECHNICAL SUSTAINABILITY IN ENERGY CONFERE. CONFERENCE FRICAN DIALOGUE FINANCE IN **ENERGY CONFERE..** CONFERENCE FUTURE ENERGY **EQUALITY IN ENERGY CONFERE** ZONE YOUNG **CLIMATECH** PROFESSIONALS CHALLENGE **ENERGY AWARDS ENERGY CLUB GALA DINNER** ABOUT UEE ENUE FLOORPLAN YOUR PERSONALISED MOBILE APP EXPERIENCE SPONSORED BY 8 A

On the bottom right corner of your screen, click on My Profile

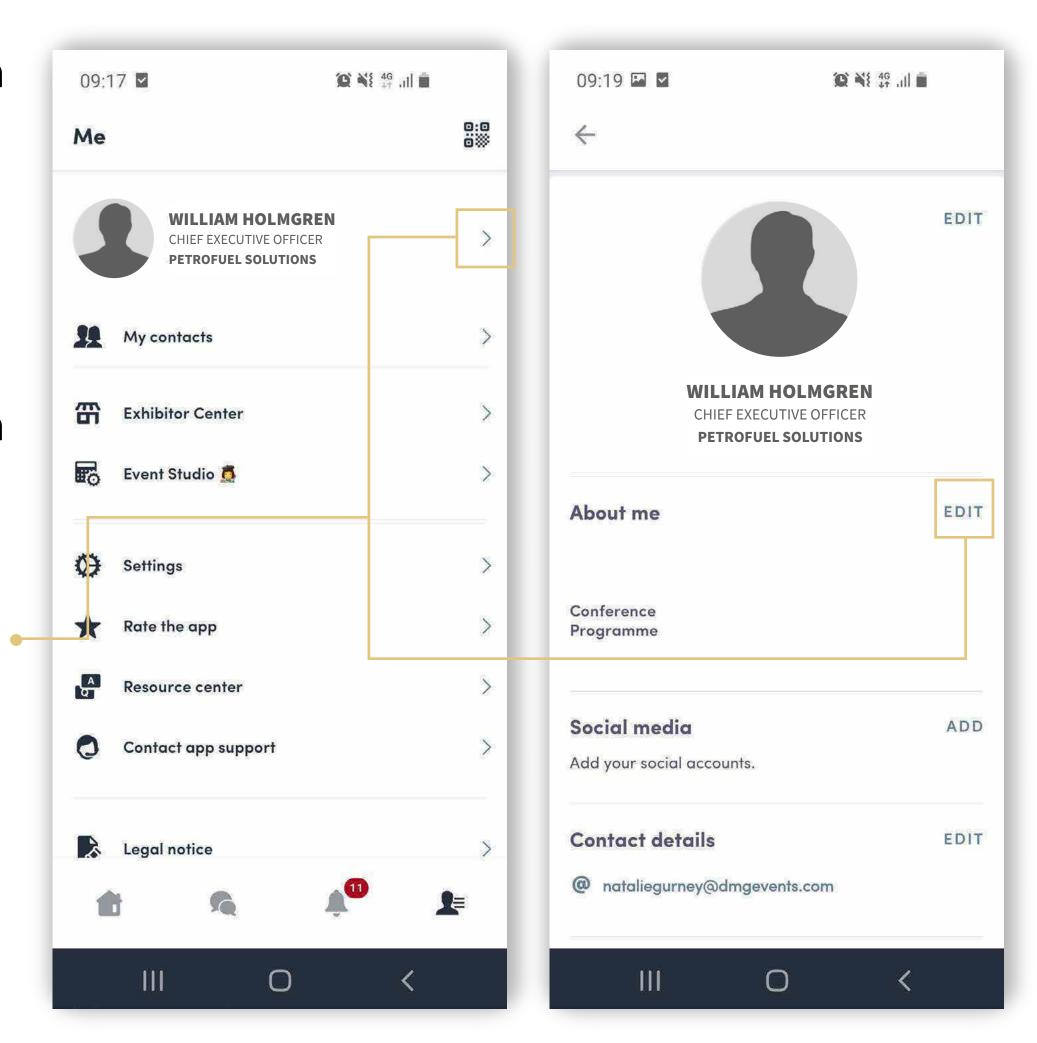
You will then be taken to your profile.

# HOW TO EDIT YOUR PERSONAL PROFILE (1/2) PERSONAL PROFILE (2/2)

To edit the information on your profile, simply click on Edit or Add depending on which type of information you want to amend.

Here is the information you can edit on your personal profile:

- Personal Information
- Skills
- Bio
- Social Media Accounts
- Contact Details
- Company Name

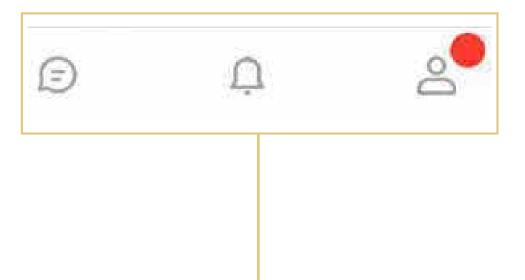




# PLATFORM NAVIGATION



This is the homepage of your event. The main navigation is the same on web and mobile. It is divided into three parts:





To access the different sections of the event, use the buttons on the home screen, once you are using the platform you can use the navigation sub-bar. This allows access to the different areas of the event.



Please note that Conference content can only be accessed by paying delegates. To register as a delegate please email: delegates@egypes.com or visit: www.egypes.com/delegate



# AGENDA, SPEAKERS, SPONSORS, **EXHIBITORS AND MEDIA PARTNERS**

#### **EGYPT ENERGY SHOW**

The conference sessions are located in the main menu. You can filter the agenda based on the sessions you are interested in. You have the possibility to bookmark the sessions that interest you to create your personalised agenda.

By clicking on a session you can view an overview of the session as well as the speakers and companies involved. Please note that conference sessions can only be accessed by paying delegates.


### Speakers


A list of all EGYPES ENERGY SHOW Speakers is displayed here and is searchable.

In addition to the general information available on their profile, you can also view the list of sessions they are speaking in.

### **Sponsors, Exhibitors and Media Partners**

You can search based on keywords or filters and access a company's profile to find their contact details and connect with them.







Please note that Conference content can only be accessed by paying delegates. To register as a delegate please email: delegates@egypes.com or visit: egypes.com/delegate



# NETWORKING WITH ATTENDES AND AI MATCHMAKING

#### Find out who you can meet

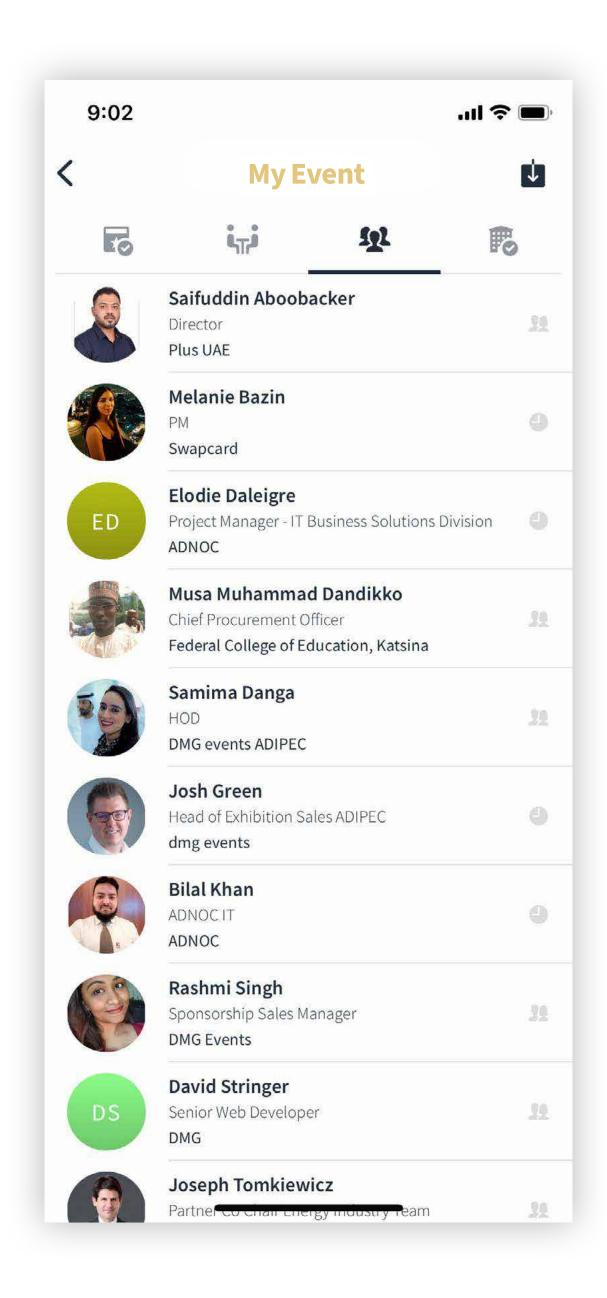
- 1. Sort delegates or speakers to see the most relevant results.
- 2. Click on a participant to view their information.
- 3. Connect with qualified profiles.

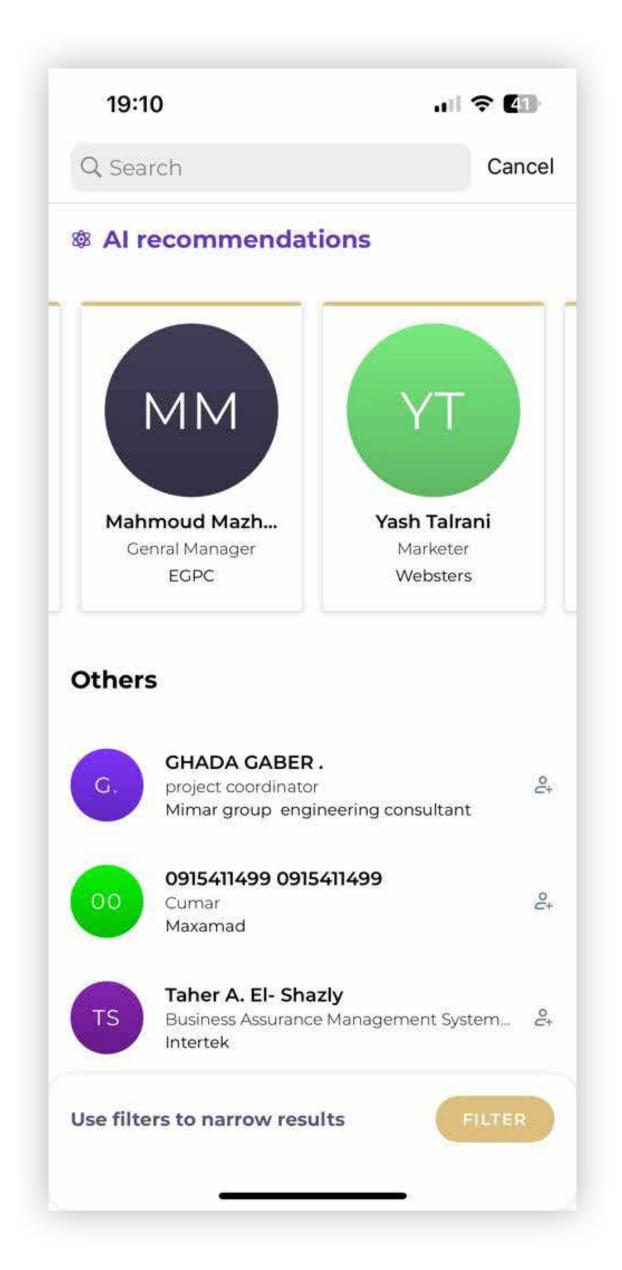


### **AI and Matchmaking**

- 1. Fill in your profile information.
- 2. Enter your search criteria.
- 3. Add and connect to the profiles that interest you.









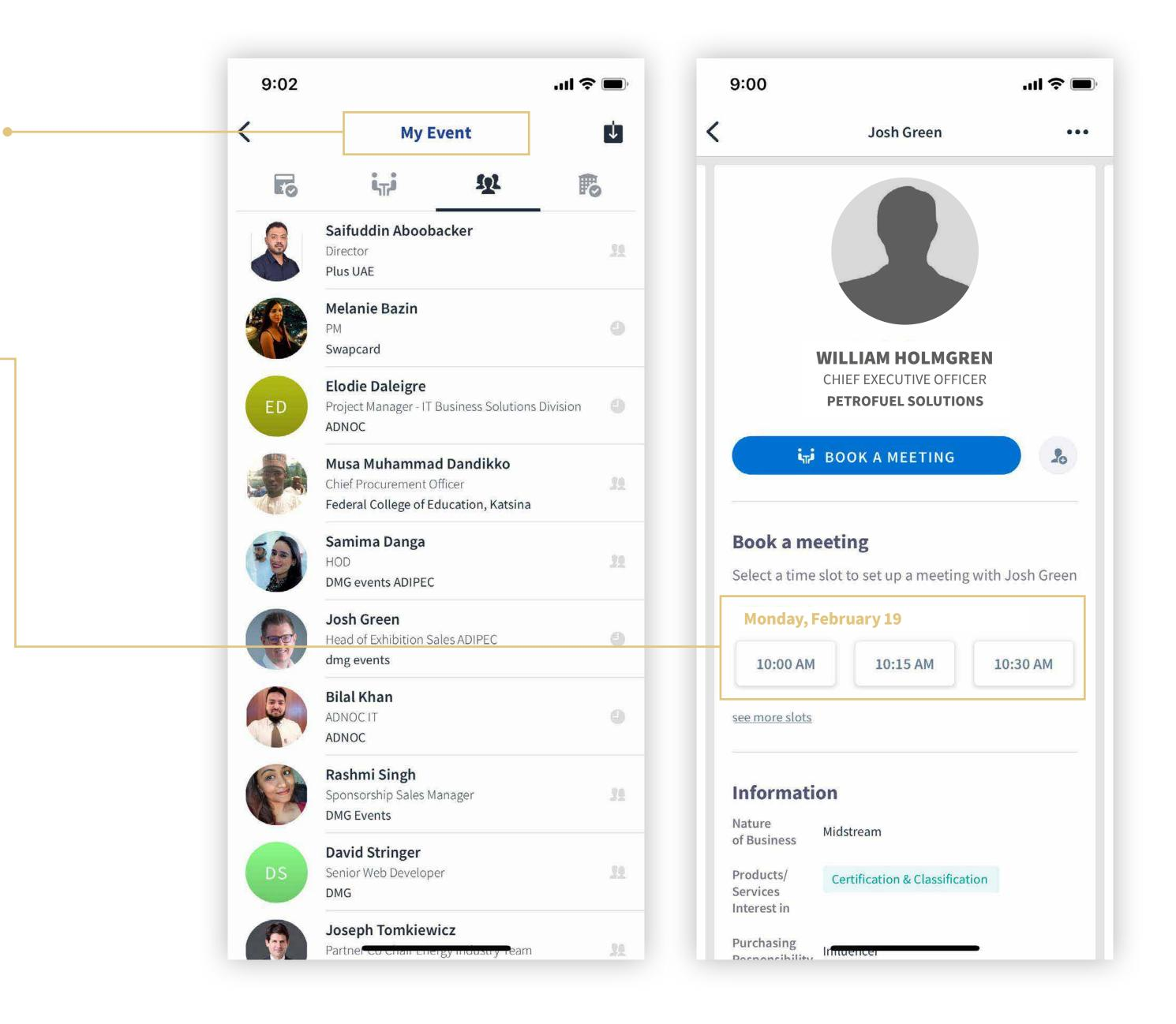
# HOW TO NETWORK

On the home page of the event, you can access the **Speakers** and **Attendee** lists and identify people of interest, based on the permission hierarchy. Do not hesitate to contact them through the platform to network and schedule meetings.

If you see time slots appearing on people's profiles, it means that the organiser has allowed you to schedule meetings based on your badge type.

Ensure to book your meetings before the event with people of your choice before all their slots are booked.

You can manage your own availability from the My Event section of the platform.





### HOW TO MAKE A CONNECTION REQUEST

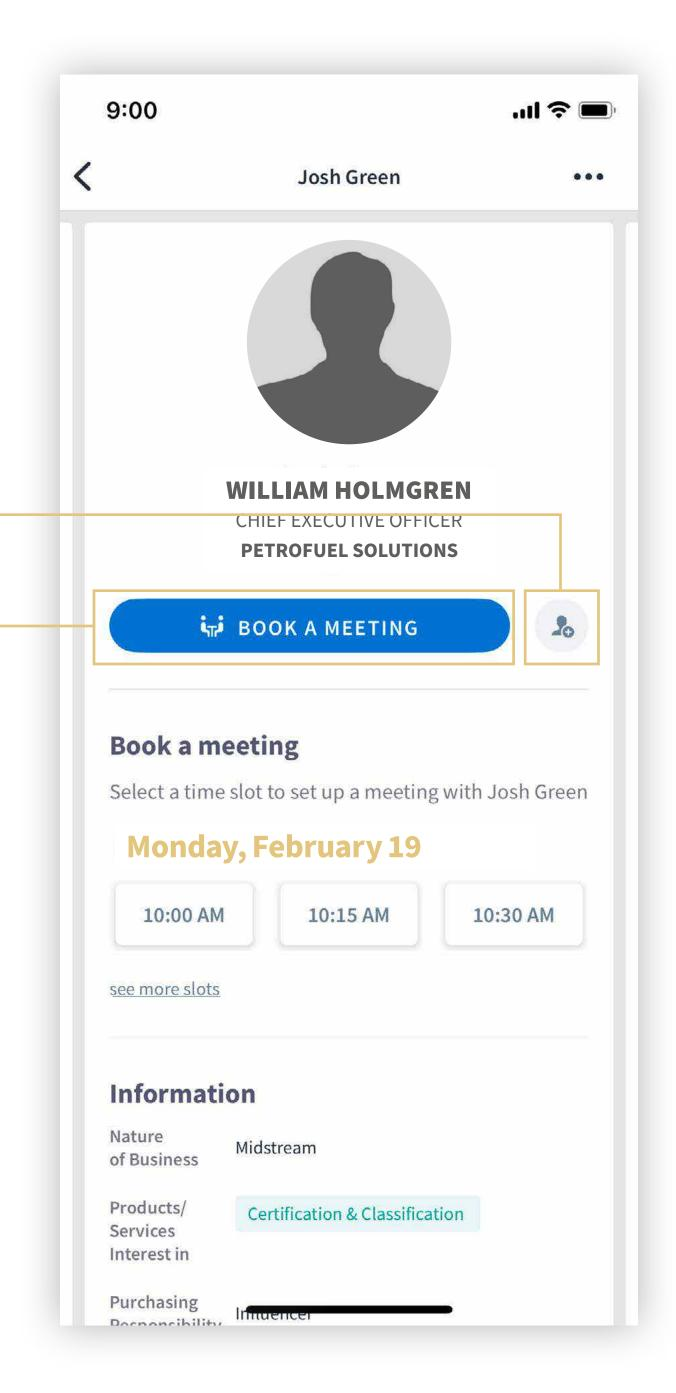
To send a connection request to an attendee, go to their profile (via any list of participants) and click on **SEND CONNECTION REQUEST.** 

Tip: We encourage you to write a message before sending your connection request to introduce yourself and explain the reason for the connection.

You will be able to find all the people you have been in contact with during the event in the My Event button, My Networking tab.

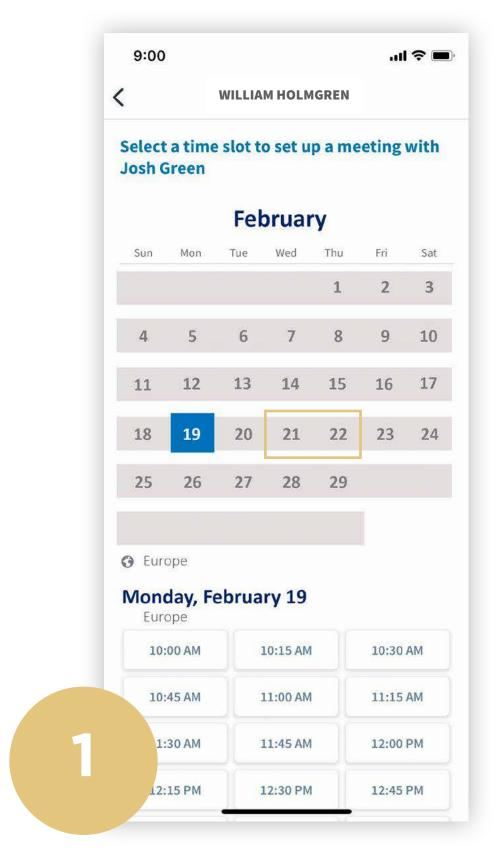
### HOW TO REQUEST A MEETING

- **Step 1:** Go to a person's profile by going to the list of Delegates, Speakers, Exhibitors or a Sponsor's profile.
- Step 2: Click on one of the proposed meeting slots. If you want to see other slots, click "see more slots." •—
- **Step 3:** After selecting a slot and the location, write a message to the person you want to meet. Once done, click send meeting request.
- **Step 4:** In "My Event", you can view your appointments, cancel them and manage your availability.



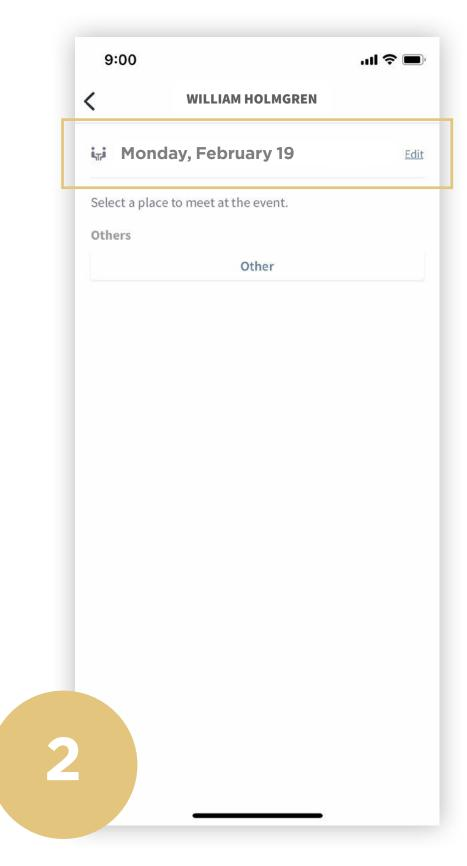


### SEND A MEETING REQUEST



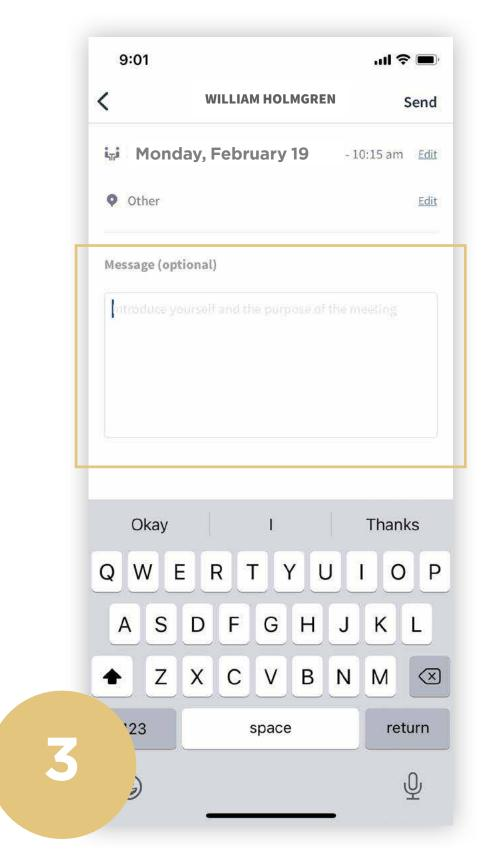
#### Select a slot

By clicking on a participant, you can view the appointment slots they have available. Select the time slot that you would like to meet with them.



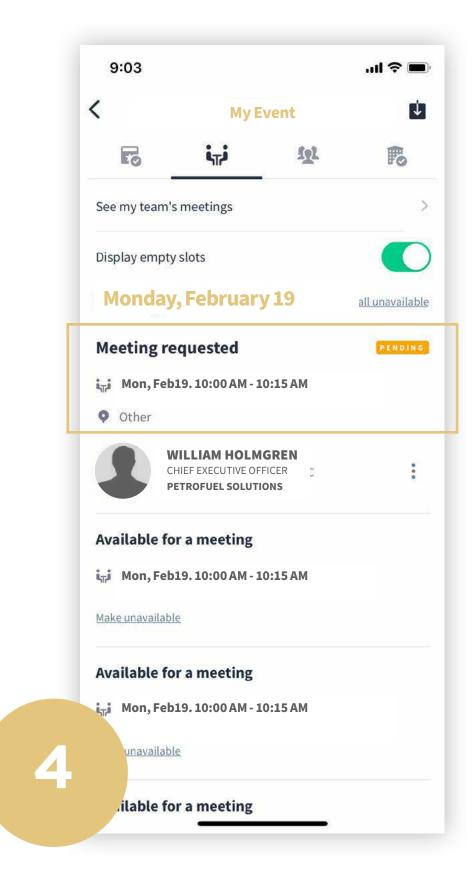
### Meeting

Once you have selected a time slot, the meeting will be set.



### Send a message

It is **very important** to send a personalised message to the participant you wish to contact so that the meeting can take place.



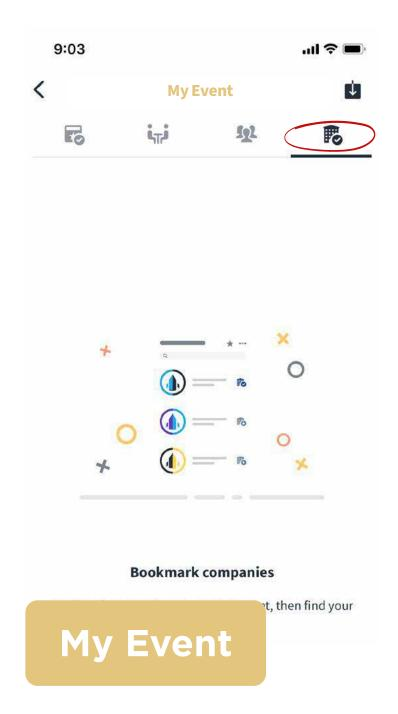
### **Manage your meetings**

In My Event, you can view your appointments, cancel them and manage your availability.

Be careful! A meeting slot is blocked when a request is made or received, even if it is not validated.




### MY EVENT

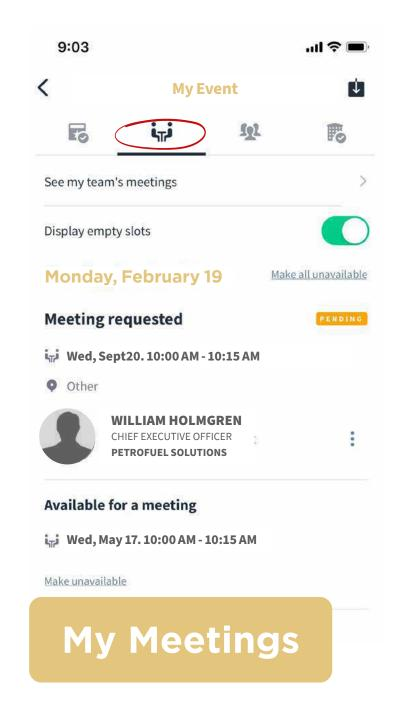


Plan your day at Egypt Energy Show.

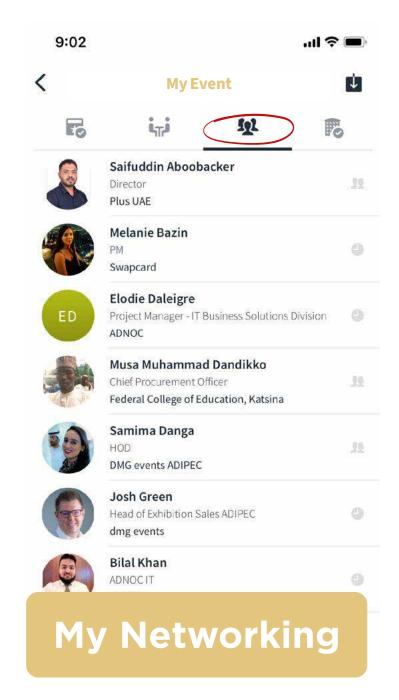
By clicking on "My Event" on the top right of the menu bar you can access your personal event agenda and meetings schedule.



Click on "My Schedule" button to find your full conference agenda (if you have registered as a delegate) and meetings schedule.



Plan your meetings using the "My Meetings" button where you'll find your personal meetings schedule.



Target and contact people you want to meet with during the event, once you have connected with another person you can find them within your network.

You are able to request meetings with individuals at any time once you have connected with them or after they have accepted your request.



You can export your meetings and your personalised agenda directly into your calendar by clicking **EXPORT TO MY CALENDAR.** 



19 - 21 FEBRUARY 2024 | EGYPT INTERNATIONAL EXHIBITION CENTER

### YOUR PERSONALISED APP EXPERIENCE **SPONSORED BY**





**ORGANISED BY** 











